

Project	
Notes	
Туре	Date
Cat. No.	

LTR™ SR/RC Series

LED Troffer Retrofit Kit - Sensor Ready

DESCRIPTION

The Aleo LTR™ (SR/RC) Series Troffer Retrofit Kit delivers industry-leading Versatility with deep energy savings and continuous dimming. Easy and quick installation reduces labor cost and optimizes ROI. The retrofit kit eliminates the need to replace existing luminaire housing, which reduces install time and disposal/removal costs. The precision-formed diffuser produces comfortable and pleasant illumination, enhancing productive spaces in various applications.

APPLICATIONS

Provides architectural aesthetics for retail, schools, offices, healthcare, and other various commercial applications.

Specification Features

Construction

Simple construction with minimal parts allows for easy handling and installation. Luminaire features matte white durable finish.

Optical System

Reflector systems features highly reflective coating and delivers balanced, comfortable luminance for productive spaces. Diffuser lens reduces glare and improves occupant comfort while maintaining high efficiency emission.

Certification

UL Classified. All components have UL certification. UL Class 2. Driver: SCP, OTP, OVP protection, FCC Part 15 Class B, UL8750 Class 2. DLC Premium.

Warranty

7-year Limited Warranty. See warranty documentation for more information.

Electrical

PREMIUM

Luminaire utilizes high-efficacy LED packages maintained at cool temperatures for long life, high efficacy. Reliable driver features continuous dimming. Universal voltage (120-277V) for convenient installation. Comes equipped with luminaire quick-disconnect.

aleoblue

Field-Adjustable CCT

Increased versatility and reduced inventory burden. Color Temp. can be adjusted in the field by selecting (3) different CCTs via switch on driver box

Installation / Mounting

Installs in most troffer luminaires. Retrofit kit fits within troffer and ceiling T-bar grid, eliminating need to remove existing fixture housing.

Controls / Dimming

Continuous dimming (0-10V) comes standard. Suitable for use with dimmers, sensors, daylight harvesting and other control strategies to achieve deeper energy-savings and code compliance.

LTR Series

2x2 20W / 25W / 30W 2x4 25W / 30W / 34W 1x4 20W / 25W / 30W

Rated Life 75,000 hours Limited Warranty 7-years Efficacy Up to 130 LPW Continuous Dimming



Ordering Information

LTR-24-UXL/8CT G5 ECO-HD (SR/RC) (XX)

LTR	24	UXL	8	СТ	(XX)		[Blank]	[Blank]
Series LTR LED Troffer Retrofit Kit	Form Facto 22 2'x2' 24 2'x4' 14 1'x4'	r Lumen Package UXL Factory Set	CRI 8 83+	Color Temp CT Field Adjust. 3500K 4000K 5000K Utilize 3-way switch to select	Nominal Wattage 2'x2' 20W / 25W / 2'x4' 25W / 30W / 1'x4' 20W / 25W / * Wattage Factory Set	34W	Design HD Hinged Door Design	Sensor (SR/RC) Sensor Ready with sensor receptacle
[Blank]	[Blank] Options							
Dimming	Contro	ls		Emergency	Accessories	Desi	gnation	
Blank 0-10V Continuous Dimming	on Alec	. 2 for Ordering Blue Wireless Bluncy Sensor (Plug stall)	uetooth	EM700 700lm EM1400 1400lm	-AH Air Handling	BAA Buy American Act Comp BABAA Build America, Buy Amer		

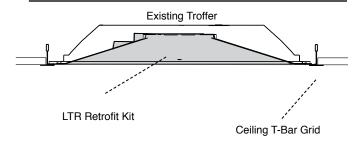
Performance Summary

Input Voltage	120V-277V
Input Frequency	50/60 Hz
Rated Wattage	See Performance Table
Delivered Lumens	See Performance Table
Efficacy	> 130 LPW (typ.)
CRI	83+, R9 > 0
Available CCT	3500K / 4000K / 5000K
Color Consistency	5-step MacAdam Ellipse
Rated Life	75,000 hours
L70 ³	> 54,000 hours
Power Factor	> 0.9
THD	< 20%
Dimming	0-10V Continuous (10-100%)
Operating Temp	-20°C to 50°C

Sensor Ready Quick Connect



Mounting Information





Sensor Plug and Play - Field Install



AleoBlue Wireless Bluetooth PIR Occupancy Sensor w/ Daylight Harvesting, terminal connectors w/ wiring harness

BAA and BABAA Compliant



BAA - Buy America Act Compliant

Complies and Qualifies for projects requiring Buy America Act (BAA) compliant product

BABAA - Build America, Buy America Compliant

Complies and Qualifies for projects requiring Build America, Buy America Act (BABAA) compliant product

*Note: BAA and BABAA product will require lead times approximately ranging from 12-18 weeks. Contact your Aleo representative for more information

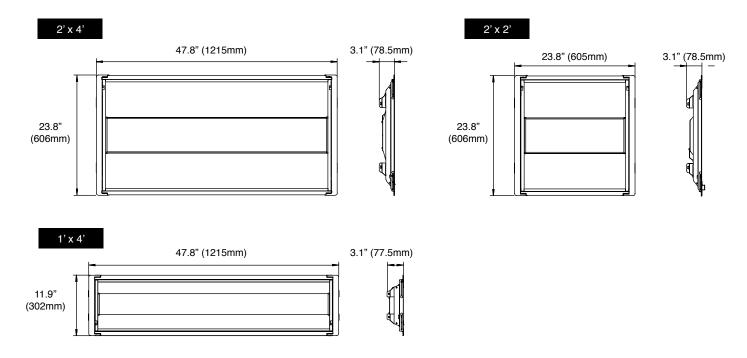
Specifications and Dimensions subject to change without notice.

Performance Data

			3500K		4000K		5000K	
Form Factor	Catalog No.	Rated Wattage (W)	Delivered Lumens (Im)	Efficacy (Im/W)	Delivered Lumens (lm)	Efficacy (Im/W)	Delivered Lumens (lm)	Efficacy (Im/W)
	2' x 2' LTR-22-UXL/8CT G5 ECO-HD (SR/RC) (XX)	20	2680	134	2880	144	2700	135
2' x 2'		25	3275	131	3525	141	3300	132
		30	3810	127	4110	137	3840	128
	2' x 4' LTR-24-UXL/8CT G5 ECO-HD (SR/RC) (XX)	25	3525	141	3800	152	3625	145
2' x 4'		30	4140	138	4470	149	4260	142
		34	4590	135	4964	146	4726	139
	1' x 4' LTR-14-UXL/8CT G5 ECO-HD (XX)	20	2820	141	3040	152	2860	143
1' x 4'		25	3400	136	3675	147	3450	138
		30	3930	131	4260	142	3990	133

Product Dimensions

MOQ Carton Qty: 2



DLC QPL Data

QPL Model No.	Product ID	Technical Req.	Classification	Primary Use
LTR-24-UXL/8CT G5 ECO-HD (SR/RC) (25) [-YYXX/ZZ]	S-0ZW2G4	5.1	Premium	Integrated Retrofit Kits for 2x4 Luminaires
LTR-24-UXL/8CT G5 ECO-HD (SR/RC) (34) [-YYXX/ZZ]	S-C2TDJM	5.1	Premium	Integrated Retrofit Kits for 2x4 Luminaires
LTR-24-UXL/8CT G5 ECO-HD (SR/RC) (30) [-YYXX/ZZ]	S-G18CRP	5.1	Premium	Integrated Retrofit Kits for 2x4 Luminaires
LTR-22-UXL/8CT G5 ECO-HD (SR/RC) (20) [-YYXX/ZZ]	S-JWN6ZV	5.1	Premium	Integrated Retrofit Kits for 2x2 Luminaires
LTR-22-UXL/8CT G5 ECO-HD (SR/RC) (30) [-YYXX/ZZ]	S-QPKBOW	5.1	Premium	Integrated Retrofit Kits for 2x2 Luminaires
LTR-22-UXL/8CT G5 ECO-HD (SR/RC) (25) [-YYXX/ZZ]	S-WI3KY7	5.1	Premium	Integrated Retrofit Kits for 2x2 Luminaires









AleoBlue Wireless Bluetooth Controls



The AleoBlue is a complete solution for managing connected lighting systems using a Bluetooth Mesh lighting network. This enables seamless implementation of simple to complex lighting control scenarios without specialized training or lighting control engineering expertise.

DLC NLC Qualified.

Features and Benefits

- · Lighting Zones / Grouping
- · Manual control of individual lights
- · On Power up Behavior
- Zone Linking
- Vacancy Sensing
- · Per fixture Daylight Control
- · Per zone Daylight Control



- · Optimized Energy Consumption
- · Less Hassle with On-Site Adjustments
- More Savings
- · Increased Safety
- More Flexibility

Scheduling



High and Low End Trim



Scenes



Occupancy Sensing



- · Intuitive and user-friendly web and iOS apps
- · No specialized training or lighting control expertize required
- · Optimized for commercial spaces of any size
- · No additional wiring or central control box
- · Customizable lighting control parameters
- · Future proof with Software Updates
- · Multiple Zone Configurable
- · Built-In Scenarios + Customization

Bluetooth Mesh Technology Advantages



The fastest low-power communication



Scalability to thousands of devices



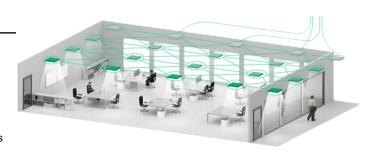
The most advanced encryption standards as well as the cutting-edge device authentication



No single point of failure (no central device)



Compatibility with a widely available devices (smart phones & tablets – both with Bluetooth 4.0 and Bluetooth 5)

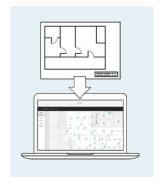


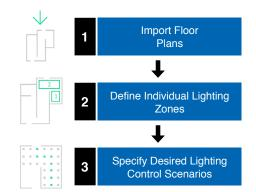




Planning

Remote preparation of a retrofit project with the use of our web app. Uploading floor plans, defining individual lighting zones and choosing lighting control scenarios.







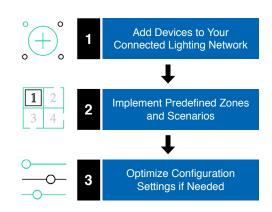


Implementation

Adding lighting devices to the Bluetooth mesh network on-site with the use of an iOS app.

Customization and calibration of lighting control parameters during and after the commissioning process. Defining scenes for specific working activities.







Provisioning / Configurations

The Bluetooth mesh Node is in the Unprovisioned Mode until it is provisioned by a "Provisioner", which typically is a smart phone with a Bluetooth mesh compatible app.

Ordering Information



Wireless Bluetooth Occupancy Sensor Model: -OSDL/BT



Wireless Bluetooth Lighting Control Node Model: -WLC/BT



EnOcean BLE Single-Rocker Switch Model: ESRPB



EnOcean BLE

Double-Rocker Switch

Model: EDRPB



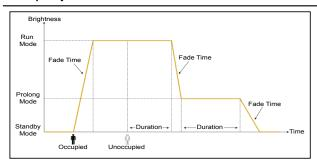
Lighting Control Scenarios

Multiple lighting control scenarios are available once the Bluetooth mesh Node is provisioned. At each scenario, duration, fade time and target brightness can be configured at any time with the iOS app.

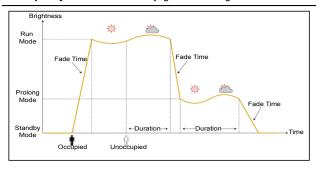


Mode / Scenario	Wireless Switch	Occupancy Sensor	Ambient Light Sensor
Unprovisioned Mode	-	-	-
Switch	On / Off / Scenes	-	-
Occupancy	On / Off / Scenes	Auto On / Off	-
Vacancy	On / Off / Scenes	Auto Off	-
Occupancy with Daylight Harvesting	On / Off / Scenes	Auto On / Off	Enabled
Vacancy with Daylight Harvesting	On / Off / Scenes	Auto Off	Enabled

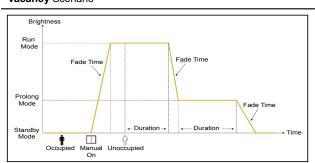
Occupancy Scenario



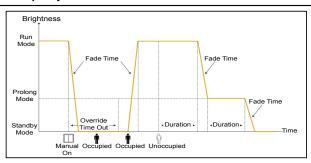
Occupancy Scenario - with Daylight Harvesting



Vacancy Scenario

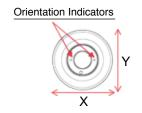


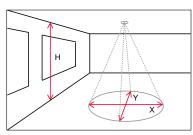
Occupancy Scenario with Manual Override

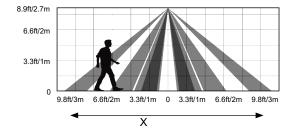


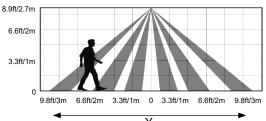
Occupancy Detection Pattern

Н	Х	Y
7.9' (2.4m)	16.4' (5.0m)	16.4' (5.0m)
8.9' (2.7m)	18.4' (5.6m)	18.4' (5.6m)
9.8' (3.0m)	20.3' (6.2m)	20.3' (6.2m)









© 2025 Aleo Lighting, Inc. All rights reserved. For informational purposes only. Reproduction in whole or part is prohibited without prior written consent of the copyright owner. The information presented in this document does not form part of any quotation or contract, is believed to be accurate and reliable and may be changed without notice. No liability will be accepted by the publisher for any consequences of its use. Aleo Lighting reserves the rights make changes in specification at any time without notice.

Aleo Lighting, Inc. www.aleolighting.com 10988 Bloomfield Ave. Santa Fe Springs, CA 90670 Ph: 877-358-8825

